

PROGRAMMABLE HMI INDICATOR/CONTROLLER WITH COLOR TOUCHSCREEN





800-472-6703 **www.ricelake.com** 



PROGRAMMABLE HMI INDICATOR/CONTROLLER WITH COLOR TOUCHSCREEN

# Unlimited Control. Infinite


Command the future with Rice Lake's 1280 Enterprise.

The 1280 Enterprise Series programmable indicator is an innovative powerhouse, delivering uncompromising speed for today's operations and expansive options for tomorrow's requirements. More than 150 built-in functions simplify programming, and custom applications are accomplished with Rice Lake's iRite software. Explore the potential, discover the power and unlock the possibilities.

#### **Built for Business**

The 1280 is the definitive solution for complete business systems integration, shattering the barrier between operations and data. A durable color touchscreen with a seven-inch LCD display enables operators to control functions without sacrificing time or safety. Crisp visuals bring instant access to frequently used functions. Program multiple screens with customizable widgets and softkeys for an interface that is designed for your process.





Integrate into any application with up to six additional option cards for extended functionality.



# Possibilities.



can be used earing gloves.

Universal, wall and panel enclosures provide versatile installation options.



Fits Right In

Modular design makes the 1280 a dynamic piece for the growth of any enterprise, and it is built tough to withstand even the harshest environments.

- Universal, panel or wall mount
- Vibrant, seven-inch resistive touch display can be used by operators wearing gloves
- Industrial-grade components
- Stainless steel NEMA Type 4X enclosures
- IP69K rated protection for universal and panel mount

## **Prolific Communication**

Unparalleled onboard capabilities allow seamless integration with existing equipment.

- Standard Ethernet TCP/IP, Wi-Fi, USB, Bluetooth® and RS-232/485
- Built-in web server creates a new dimension in remote access, systems integration and data monitoring
- Manage and access critical information from anywhere on the network with handheld devices, printers, PLCs or PCs
- Create a custom database to store valuable information, including ID numbers, transactions, formulas, label formats and more

### **Future Proof**

The 1280 Enterprise is a leap forward in technology, empowering your operation with control of today and command of the future.

- Highly customizable graphical user interface
- Able to power up to eight scales
- Single or multi-range/interval weighing functions
- Programmable through iRite to store/retrieve data with an onboard database storage of 460 MB
- Limitless programmability
- Freescale i.MX6 processor takes multitasking to the next level
- Micro SD card (up to 32 GB) for custom boot-loading graphic, iRite applications and configuration files

### **Room To Grow**

The 1280 utilizes real-time processing and achieves unprecedented multitasking performance. With industry-leading onboard capabilities, you may never need to add an option card; however, the 1280 is easily expandable.

- Advanced batch engine with latching for 24 setpoint conditions automates daily tasks and can handle even the most complex routines
- Six smart card slots for additional scale channels, serial ports, digital inputs and outputs, analog inputs and outputs, and protocol interfaces
- Smart option cards incorporate a microprocessor within the card to manage card-specific functions, allowing the CPU to maintain real-time processing with optimal performance



## PROGRAMMABLE HMI INDICATOR/CONTROLLER WITH COLOR TOUCHSCREEN

#### **Standard Features**

Six option cards that support:

-scale channels -analog input and outputs -various protocol interfaces -serial ports -four-channel dry-contact relay -digital input and outputs

- Eight digital I/O for control and pulse count
- More than 150 built-in functions for programming
- Customize applications and data tables with iRite™ software
- Seven-inch, 800 x 480 pixel, graphical LCD display that adjusts for ambient light conditions
- Five-wire resistive color touchscreen that can be used with gloves
- 100 setpoints, 24 configurable setpoint types
- 22 soft keys with 10 user-defined
- Selectable A/D measurement rate up to 960/second
- Three different enclosure types: universal with desk tilt stand, panel mount and wall mount
- Keypad for scale operations, numeric entry and navigation
- · Supports a displayed keyboard during entry mode or an external keyboard
- Single and dual channel A/D cards to drive up to sixteen 350 ohm load cells per A/D card
- Four and six wire load cell connectivity
- Multi-range/interval weighing functions for up to eight scales:

-analog load cell scale -total scales -serial scales -program scales

- Two RS-232 and RS-485 serial ports
- USB, Ethernet TCP/IP, WiFi and Bluetooth® standard
- Multi-language operation for English, Spanish, French, Portuguese, Italian, German, Dutch, Danish, Swedish, Russian, Ukrainian, Hebrew, Chinese, Turkish, Thai, and Arabic (operator screens only)

#### **Specifications**

Power AC: Line voltages: 85-265 VAC

Frequency: 50 or 60 Hz

Power consumption: 60 watts Line voltages: 9-36 VDC

Power DC: Power consumption: 60 watts

**Excitation Voltage:**  $10 \pm 0.5$  VDC,  $16 \times 350 \Omega$  or  $32 \times 700 \Omega$  load cells

per A/D card

Analog Signal

Input Range: -78mV to +78mV

Analog Signal

Digital Filter:

A/D Sample Rate:

Sensitivity: 1.0µV/graduation minimum @ 7.5 Hz-120 Hz

4.0 µV/graduation typical at 960 Hz 7.5 to 960 Hz, software selectable Software selectable, three stage,

adaptive or damping

Internal resolution: 8 million counts Resolution:

Weight display resolution: 9,999,999

System Linearity: ± 0.01% full scale

Digital I/O: Eight I/O channels on CPU board;

optional 24-channel I/O expansion boards available

Circuit Protection: RFI, EMI, EFT, ESD protection Onboard: Microprocessor: Freescale i.MX6

Embedded Linux® OS 8 GB eMMC (system use) 1 GB DDR3 RAM

460 MB on board database (SQLite) storage

Up to 32 GB micro SD card

Communication

Ports: Port 1 & 2: Full duplex RS-232 with CTS/RTS,

RS-422/485 full and half duplex

Baud Rate: 1200, 2400, 4800, 9600, 19200, (Ports 1 & 2) 38400, 57600 and 115200

Port 3: USB 2.0 Device (Micro)

Port 4: Bluetooth® SPP 2.1+EDR. Standards 4Mbaud USB Host: (2) Type A Connectors max 500 mA

Ethernet: Wired 10/100 Auto-MDX Ethernet: Wireless 802.11 b/g/n 2.4GHz

Other Ports: (2) USB 2.0 Host (type A) for mass storage/keyboard

Operating

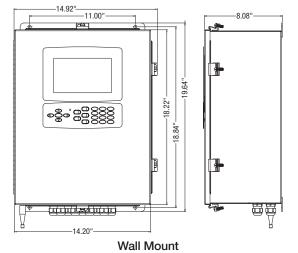
Legal: 14°F to 104°F (-10°C to 40°C) Temperature:

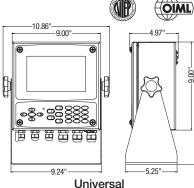
Industrial: -4°F to 131°F (-20°C to 55°C) NEMA Type 4X/IP66 wall enclosure

Rating: NEMA Type 4X/IP69K universal and panel mount

Material: Stainless Steel Warranty: Two-year limited warranty

**Approvals** 

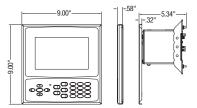




Measurement Canada Approved







Panel Mount

Your Rice Lake Weighing Systems distributor is: